

polythene pipe fittings are quick and easy to fit. Simply push the pipe over the barbs up to the "stop" then tighten the BLUE NUT. The double barb gives a large surface area for the pipe to grip onto. In most situations ANNOTE Fittings can be fitted cold to pipe. The ANNOTE Double Barb is a feature of the 25mm-50mm fittings.



Step 1. Push the BLUE NUT fitting onto pipe.

Step 2. Tighten the BLUE NUT by hand then wrench.





















Supplied by



PO Box 101 128 NSMC. Auckland Email: anka.products@xtra.co.nz

www.ankaproducts.com

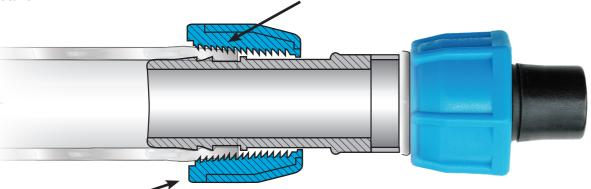






for easy identification.

 Once pipe is pushed over the sealing barbs, a ridge is created allowing the BLUE NUT to be tightened



The captive BLUE NUT stays on fitting.

pipe fittings are used extensively in Agricultural, Horticultural, Irrigation and Industry.

Manufactured from high grade Glass Fibre Reinforced Nylon make these fittings strong and lightweight. They are designed to fit a large range of N.Z. polythene pipes, Australian Rural B, Irish imperial and a variety of flexible hoses, suction and pressure.

Threads: BSPT

Maximum working pressure: 16 bar (1600kpa - 230psi) @20°c

Sizes from: 15mm – 50mm ($\frac{1}{2}$ " – 2")









AFT	Anka Female Tee		
		mm	in
		15	1/2
		20	1/ ₂ 3/ ₄
		25	1
		32	$1\frac{1}{4}$
		40	1 ½ 1½
		50	2








AMBL Anka Male Bend Long			
		mm	in
		15	1/ ₂ 3/ ₄
		20	3/4
diddinin.		25	1



ARC Anka Reducing Coupling



50 x 40 2 x 1½



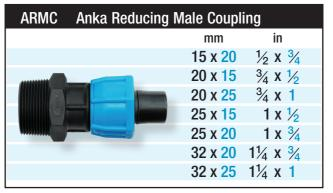


ASC Anka Straight Coupling			
	mm	in	
	15	1/2 3/4	
	20	3/4	
	25	1	
	32	1 1/4	
	40	$1\frac{1}{2}$	
	50	2	

7 in 7 in a rioudoning coupling	_ I	
mm in		
$20 \times 15 \frac{3}{4} \times \frac{1}{2}$		
25 x 15 1 x½		
25 x 20 1 x ³ / ₄		
32 x 20 1½ x ¾		
32 x 25 1½x1		
40 x 25 1½x1		
40 x 32 1½ x 1¼		
50 x 40 2 x 1½		-
_		
	mm in 20 x 15 3/4 x 1/2 25 x 15 1 x 1/2 25 x 20 1 x 3/4 32 x 20 1 1/4 x 3/4 32 x 25 1 1/4 x 1 40 x 25 1 1/2 x 1 40 x 32 1 1/2 x 1 1/4	mm in 20 x 15 3/4 x 1/2 25 x 15 1 x 1/2 25 x 20 1 x 3/4 32 x 20 11/4 x 3/4 32 x 25 11/4 x 1 40 x 25 11/2 x 1 40 x 32 11/2 x 11/4

AU	Anka Union		
		mm	in
		20 x 20	$\frac{3}{4} \times \frac{3}{4}$
	25 x 25	1 x 1	
		32 x 32	$1\frac{1}{4}$ x $1\frac{1}{4}$

AMC Anka Male Coupling			
		mm	in
		15	1/ ₂ 3/ ₄
		20	3/4
		25	1
No.		32	11/4
		40	1½ 1½
		50	2





ABE Anka Bracket Elbow			
		mm	in
		15	1/2
		15 x 20	$\frac{1}{2}$ x $\frac{3}{4}$
		20	3/4
		20 x 15	$\frac{3}{4} \times \frac{1}{2}$
		20 x 25	3/4 x 1

AMT Anka Male Tee		
	mm	in
	15 x 20	½ x ¾
	20 x 20	3/4 X 3/4